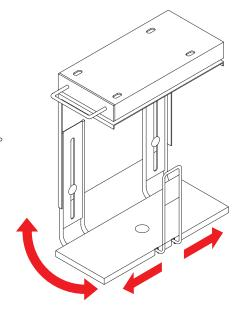
CPU Holders

Slide-Out Universal CPU Holder

- Safely suspends the CPU beneath the worksurface; Saves valuable workspace
- Slide mechanism permits easy access to CPU
- Prevents damage from dust, floor, moisture, vacuum cleaning or mops
- Rugged metal construction; durable powder coated paint finish
- 28 lbs. capacity; pulls out 12" and rotates 360° (please consider restrictions such as drawers and attached cables)

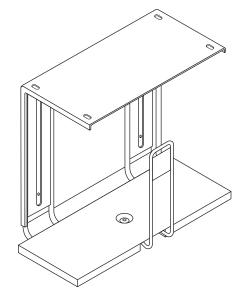
Application	Part Number
Dimension 4 Series	2012639
Pro Series	1021659
Workmaster Series	1021659
Packaging Station	1021659



Universal CPU Holder

- Safely suspends the CPU beneath the worksurface; Saves valuable workspace
- Prevents damage from dust, floor, moisture, vacuum cleaning or mops
- Rugged metal construction; durable powder coated paint finish

Application	Part Number
Dimension 4 Series	2012638
Pro Series	1021658
Workmaster Series	1021658
Packaging Station	1021658



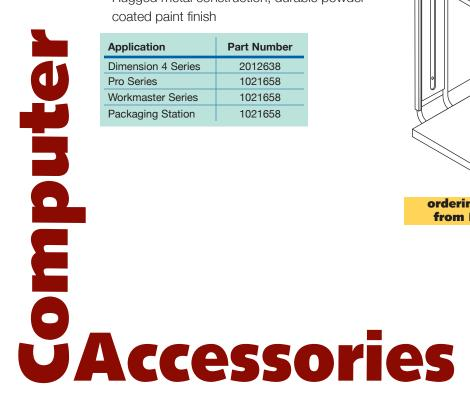
ordering tips from IAC...



Most products shown in this section have metal construction. Please specify your preferred powder coat paint color using the codes listed on page A-15.



Where noted, some items include laminated surfaces. If applicable, please also specify your preferred laminate color and type using the codes listed on pages A-16 and A-17.

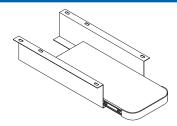


2

Keyboard Holders

Side Mount Keyboard Holder

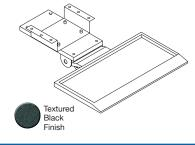
- Mounts to underside of worksurface
- Slide mechanism permits easy access and storage
- Rugged metal construction brackets; durable powder coated paint finish
- Laminated surface color to be specified when ordering
- D4 Series model mounts to hat sections
- All other models include spacer brackets to clear front beam



Application	Part Number
Dimension 4 Series	2012635
Pro Series	1021655
Workmaster Series	1021655
Packaging Station	1021655

Articulating Keyboard Holder

- Mounts underneath worksurface (D4 only); All other models include spacer brackets to clear front beam
- Rugged metal construction
- Designed for regular keyboard entry
- Depth and angle adjustable for operator comfort; reduces fatigue



Application	Part Number
Dimension 4 Series	2012636
Pro Series	1021656
Workmaster Series	1021656
Packaging Station	1021656

Adjustable Keyboard Holder

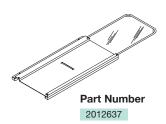
- Rugged metal construction
- Holds standard keyboard
- Extends 9.5" on ball bearing mechanism
- Attaches to underside of worksurface

idei		
20.5	9.5"	Extends 9.5"
X		Textured Black Finish

Application	Part Number
Dimension 4 Series	2012634
Pro Series	1021657
Workmaster Series	1021657
Packaging Station	1021657

Slide-Out Mouse Pad

- Metal construction; durable powder coat paint finish
- Slide mechanism permits easy access and storage
- Mounts under Adjustable Keyboard Holder only (above) – left or right



Accessori

Computer

CRT & Display Holders

CRT Swing Arm Platform

- Platform is 15" x 15"; 0.75" thick with black T-molded edge
- Rotates 360° on swing arm
- Standard or ESD laminate available

25 lb. Capacity

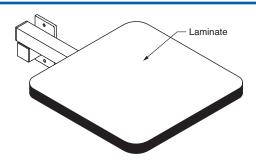
- Includes two pivoting 12" arms
- Wide range of monitor locations using double pivot
- Mounts anywhere on upright using 14-gauge bracket

75 lb. Capacity

- Includes single pivoting 15" arm
- Mounts anywhere on upright using 14-gauge bracket

Standard Keyboard Holder

- Adjustable front to rear
- Attaches to bottom of CRT platform
- 18°W x 2-3/4°H x 9-1/4°D (usable area)
- 5 lb. weight capacity



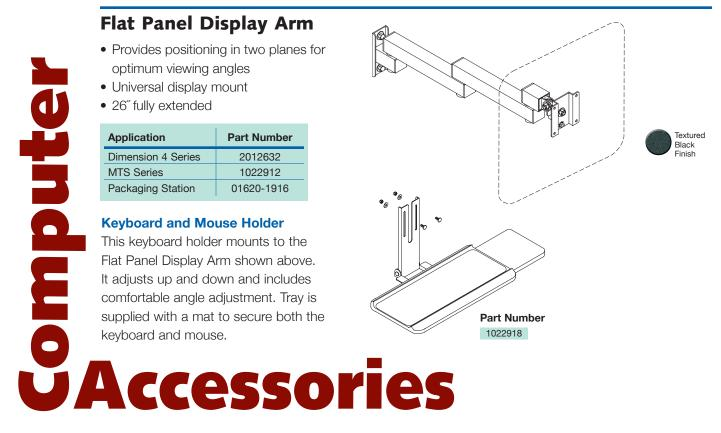
Application	Capacity	Standard Laminate	ESD Laminate
Dimension 4 Series	25 lbs.	2012621	2012623
	75 lbs.	2012622	2012624
MTS Series	25 lbs.	1022911	1022927
EZE Reach	25 lbs.	1023563	_
Packaging Station	25 lbs.	01620-1910	01620-1912



Flat Panel Display Arm

- Provides positioning in two planes for

Application	Part Number
Dimension 4 Series	2012632
MTS Series	1022912
Packaging Station	01620-1916

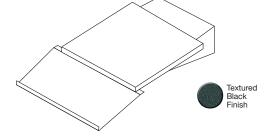


75 lbs. CRT Stationary Platform

- Platform rotates
- Mounts to D4 upright
- Please specify laminate color when ordering.

Part Number

2012645



Swing Arm Document Holders

- · Height adjustable
- Two pivot points for easy viewing
- Provides accessible platform for displaying documentation
- Landscape or portrait orientation available
- Parts painted to match Bench frame unless otherwise specified.



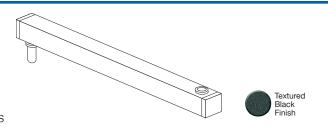


Application	Description	Portrait	Landscape
Dimension 4 Series	w/clip	2012613	2012615
	w/3-ring	2012614	2012616
MTS Series	w/clip	1022921	1022922
	w/3-ring	1022923	1022924
EZE Reach	w/clip	1023561	_
Packaging Station	w/clip	01620-1904	01620-1903
	w/3-ring	01620-1902	01620-1901

Swing Arm Extension Arm

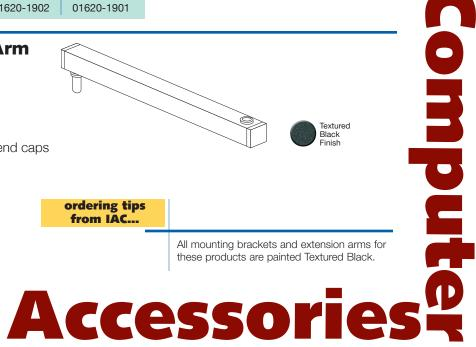
- 1.5" square 14 gauge tubing
- Oil impregnated bushing allows smooth arm movement
- Textured black paint finish
- Tube finished off with black plastic end caps

Description	Part Number
12" Extension Arm	2012631
14" Extension Arm	2012648



ordering tips from IAC...

> All mounting brackets and extension arms for these products are painted Textured Black.



Notes